
Bible Story Game

Balloon Pop

Equipment

- Scissors
- Balloons
- Masking tape



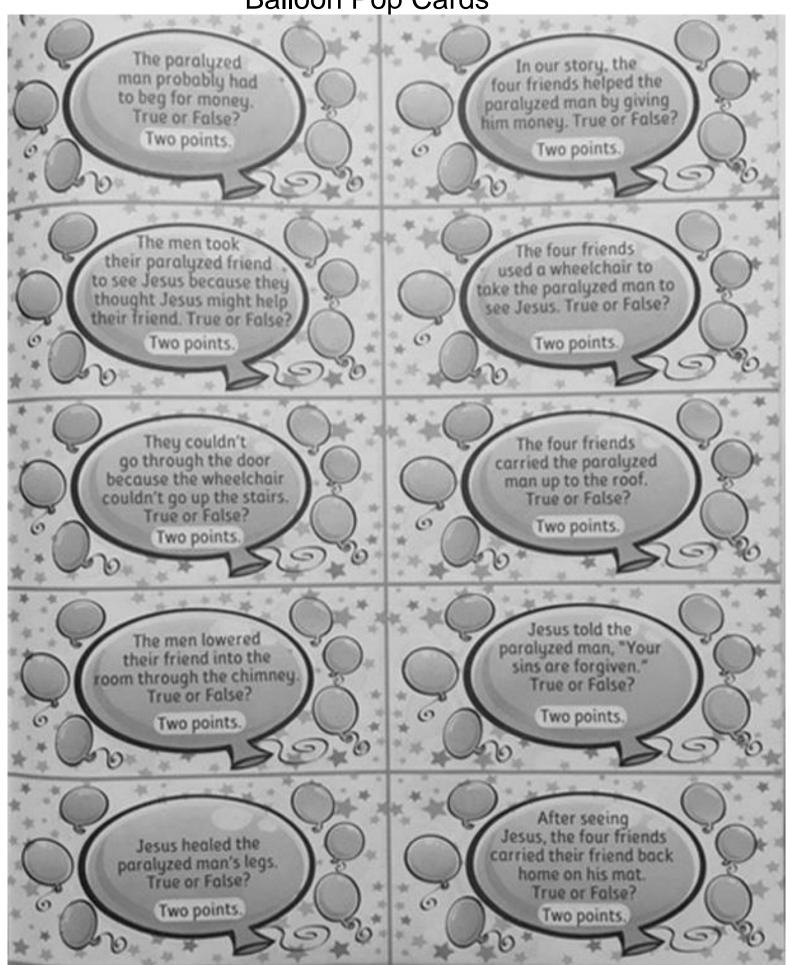
Preparation

- 1. Print out and cut out question cards and extra cards.
- 2. Roll up each card and insert into a balloon and blow up balloon. Tie to secure.
- 3. Blow up several empty balloons.
- 4. Tape all balloons to a wall. Use marking tape to make a starting line about 10 feet from balloons.


Game

- 1. Have children line up behind masking tape.
- 2. Have children take turns run to balloon and remove one from the wall. They step or sit on balloon to pop it.
- 3. If there is a card in the balloon, the child does the action or answers the question.

Balloon Pop Cards



Balloon Pop Cards



Balloon Pop Cards

